





## **Quick Start Guide**

Deleting Mobile Equipment Units

O Objectives:

- Access the browse tree in the equipment tab
- 2 Review your mobile equipment units
- **3** Learn how to delete mobile equipment units in 3 easy steps





O The equipment tab allows you to to quickly access and manage your equipment. In this quick start guide, you'll learn how to easily:

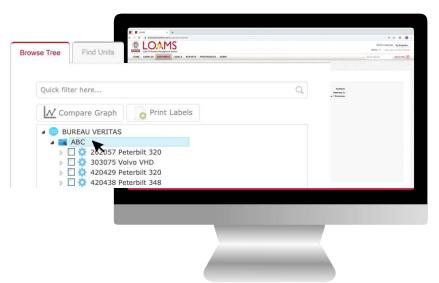
✓ Delete mobile equipment units







The first step begins by making a click on the equipment tab to open the equipment page. Inside the browse tree tab, click on the worksites folder a to view your equipment unit list.



Linit List



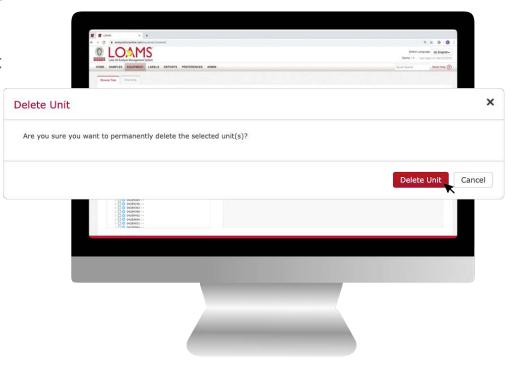
After clicking the worksites folder, you'll see the components details, unit list and summary tabs. Click on the unit list, find the unit you plan to delete and select the checkbox that corresponds to the unit ID. After selecting the check box, click the delete unit button. This action will open the delete unit window.

303075     Velve     VHD       420429     Peterbilt     320       420438     Peterbilt     348       Demo Industrial Unit     Falk     500725C	Unit ID	Equipment Ty	pe Manufacture	r Model
420429     Peterbilit     320       420438     Peterbilit     548       Demo Industrial Unit     Falk     5307125C       Demo Mobile Unit     Excavators     Komatsu     450	262057		Peterbilt	320
420438     Peterbilt     348       Demo Industrial Unit     Falk     530725C       Demo Mobile Unit     Excavators     Komatsu     450	303075		Volvo	VHD
Demo Industrial Unit Falk 5307325C   Demo Mobile Unit Excavators Komatsu 450	420429		Peterbilt	320
Demo Mobile Unit Excavators Komatsu 450	420438		Peterbilt	348
1 D RATER	Demo Industrial Unit		Falk	530TJ25C
	Demo Mobile Unit	Excavators	Komatsu	450
		- 0 0 Antre - 0 0 Antre	_	



## Deleting Mobile Equipment

3 In the delete unit window, select the delete unit button to permanently delete your selected unit(s). You have successfully deleted your mobile equipment unit(s). The deleted unit will no longer appear under your unit list or in the equipment hierarchy.





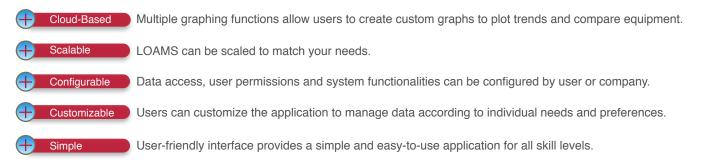
Please note, deleting units will permanently remove information from LOAMS. Deleted units and unit data cannot be restored.

## LOAMS - The Lube Oil Analysis Management System





LOAMS — The Lube Oil Analysis Management System — by Bureau Veritas gives you access to real-time oil analysis data from your computer, tablet or mobile device. LOAMS is:







## LOAMS SUPPORT DESK

**Phone:** 1.800.655.4473 **Email:** LOAMS@us.bureauveritas.com

LOAMS Platform | LOAMS Resource Center

Download the LOAMS Mobile App today